GS condition - 4212 i

Industrial Oil Condition Monitoring Sensor



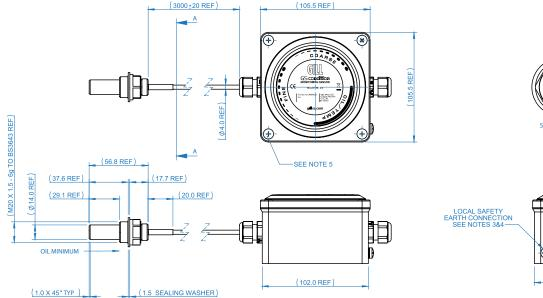
Key Features

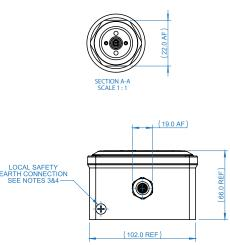
- Reduce unplanned downtime
- 4 measurement options
- 3 output options
- Captures and retains ferrous debris
- Continuous real-time monitoring
- Easy installation
- Low cost of ownership

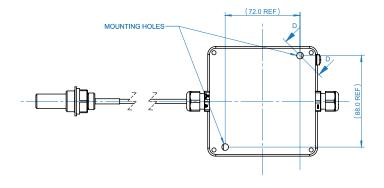
The new Industrial Oil Condition Monitoring Sensor provides continuous real-time monitoring of ferrous wear and failure particles with a water in oil contamination, oil presence or temperature indication as a third channel. Providing an early indication of potential breakdowns in gearboxes and transmissions is key to allowing planned preventative maintenance.

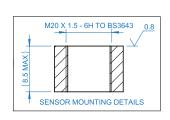














ELECTRICAL

	Voltage	4-20mA	CAN
Supply Voltage	+6 to +26 VDC*	+9 to +26 VDC	+5 to +26 VDC
Over Voltage Protection	>32 VDC		
Power Consumption	<2.9 W	<5.6 W	<2.8 W
Reverse Polarity Protection	to -32 V DC		
Analogue Resolution	10 bit		
Report Rate	10 Hz 1 Hz		1 Hz
Sensor Configuration	Accessible via USB		

 $^{^{\}ast}$ Supply voltage to be minimum 0.5 V above output voltage

ANALOGUE OUTPUTS

	Voltage	4-20mA
Channel 1 (fine)	0 – 10 V DC (configurable)	1 mA – 20 mA (configurable)
Channel 2 (Coarse)	0 – 10 V DC (configurable)	1 mA – 20 mA (configurable)
Channel 3 (Oil/Temp)	0 – 10 V DC (configurable)	1 mA – 20 mA (configurable)
Error Indication	0 – 10 V DC (configurable)	1 mA – 20 mA (configurable)
Optional Output Inhibit (during zero/span)	0 – 10 V DC (configurable)	1 mA – 20 mA (configurable)

CONNECTIONS

Sensor Wiring	26 AWG PTFE 3G210 Screened with DR-25 Jacket
Armour	Optional

CHEMICAL COMPATIBILITY

Fuels	Diesel, Gasolene
Oils	Hydraulic, Gear, Mineral, Vegetable, Synthetic Ester, Semi-synthetic, Polyalphaolefin (PAO), Polyalkyleneglycol (PAG)
Coolants	Ethylene Glycol, water
Fluids	Salt water
Differential Pressure	10 Bar
Cable Pull	3 axis, 50 N
General Handling	1m Within Packaging on all 3 sides

MECHANICAL

Sensor Size	57mm x ø24.5mm
Junction Box	105.5mm x 105.5mm x 66mm
Sensor Mounting	2 off M6 Socket Cap Screws (not supplied)
Weight	0.70kg
Materials (sensor)	Aluminium Alloy, FEP, PEI
Materials (Junction box)	Aluminium Alloy, st/steel, polyester

DIGITAL OUTPUTS

J1939 Data length	8 bytes
PGN	130816
Byte 0	Coarse measurement percentage, no scaling Value 255 – optional output inhibited during calibration
Byte 1	Fine measurement percentage, no scaling Value 255 – optional output inhibited during calibration
Byte 2	8 Status bits Bit 0 - High/Low temperature exceeded Bit 1 - Oil Upper threshold exceeded Bit 2 - Oil Lower threshold exceeded Bit 3 - Fine measurement error Bit 4 - Coarse measurement error Bit 5 - Oil measurement error Bit 6 - Internal temperature sensor error Bit 7 - External temperature sensor error
Byte 3-7	Manufacturer use

ENVIRONMENTAL

Protection	Sensor	IP66 / IP68 / IP69k to EN60529
Class	Enclosure	IP65 to EN60529
Operating	Sensor	-40°C to +150°C to EN60945, EN60068-2-1, ISO16750-4
temp	Enclosure	-40°C to +85°C to EN60945, EN60068-2-1, ISO16750-4
Humidity		95% RH +55°C EN60945, EN60068-2-30 Test Db, ISO16750-4
The	rmal Shock	EN60945, EN60068-2-14 Test Nb, ISO16750-4

EMC

Marine	EN60945
Vehicle Components	EN 50498 & Automotive E-marking to UN ECE Reg10
Light Industrial	EN61000-6-3, EN61000-6-1
Heavy Industrial	EN61000-6-4, EN61000-6-2
Measurement Control	EN61326-2-1
Construction Machinery	EN13309
Earth Moving Machinery	ISO 13766
Agricultural & Forest Machinery	ISO 14982

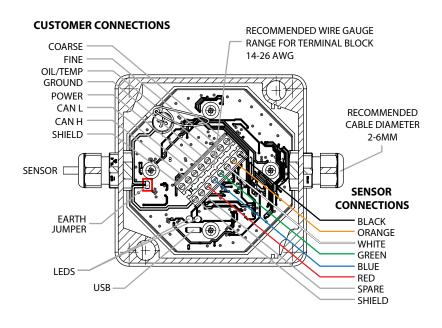
VIBRATION

Marine EN60945	3 axis 2 to 13Hz, +/-1mm 13.2Hz to 100Hz constant acceleration of 0.7g
Industrial EN60068-2-6	3 Axis 10 to 55 Hz 0.75mm or 10g
Motorsport / Automotive	3 Axis Random 5 - 2000 Hz Up to 36g
Shock EN60068-2-27	3 Axis 25g, 6ms, 1000 cycles



GS condition - 4212 i

Connections



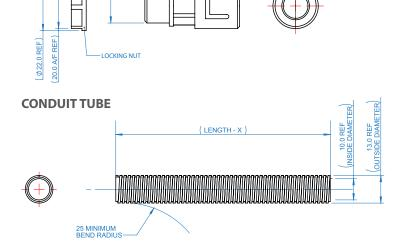
Part Numbers

INDUSTRIAL OIL DEBRIS ASSY	4212 DV 045
4-20 mA	4212-PK-045
INDUSTRIAL OIL DEBRIS ASSY	
VOLTAGE	4212-PK-046
INDUSTRIAL OIL DEBRIS ASSY	
CAN	4212-PK-047
USB CABLE	1000-CO-116
USB STICK	1000-SW-001
CONDUIT KIT	4212-10-051-X
MALE ADAPTOR	
FEMALE ADAPTOR	
CONDUITTUBE	
M16 SEALINGWASHER	

Conduit Kit

MALE ADAPTOR

7.0

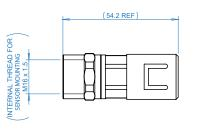


(44.5 REF)

(11.5 REF)

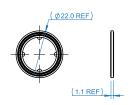
(Ø21.3 REF)

FEMALE ADAPTOR





M16 SEALING WASHER

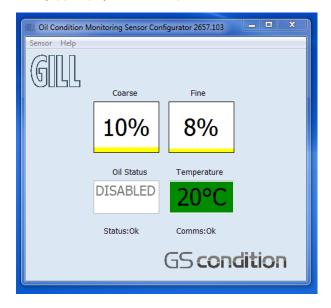


Max Temperature rating of conduit kit is 120°C

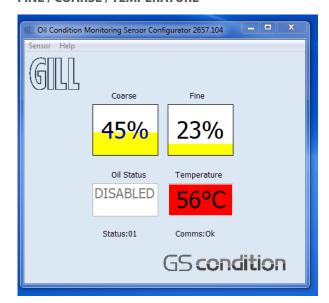
GS condition - 4212 i

SENSOR CONFIGURATOR SOFTWARE

FINE / COARSE / TEMPERATURE



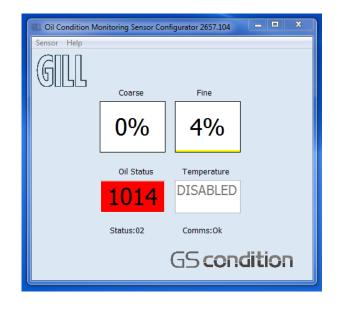
FINE / COARSE / TEMPERATURE



FINE / COARSE / DIELECTRIC



FINE / DIELECTRIC





Gill Sensors & Controls Limited

Unit 600 Ampress Park Lymington, Hampshire SO41 8LW

Tel: +44 (0) 1590 613 900 Fax: +44 (0) 1590 613 901 info@gillsc.com





gillsc.com

CD4212 - I - Iss 3